Infometrics



Quarrying

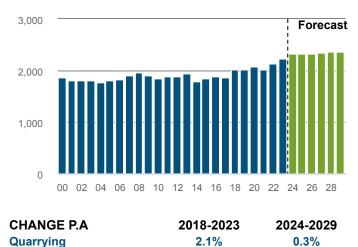
NEW ZEALAND

1.2%

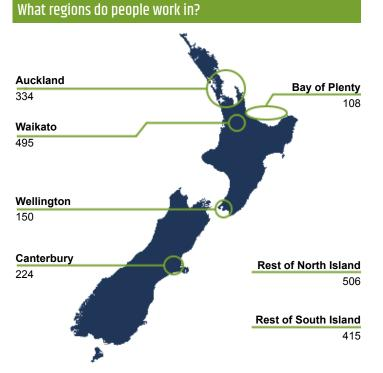
How many people worked in the sector in 2023?

2,232 filled jobs

0.08% of 2,753,601 in New Zealand



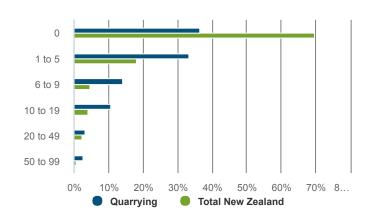
2.0%



How many businesses were in the sector in 2023?

366 DUSINESS UNITS 0.06% of 641,529 in New Zealand

Total New Zealand



What were the top 5 occupations in 2023?

797 jobs: top 5 occupations

35.7% of total Quarrying in New Zealand		35.7% of total	Quarrying in	New Zealand
---	--	----------------	--------------	-------------

OCCUPATION	LEVEL 2023	CHANGE	
OCCOPATION		18-23	24-29 (F)
Mining Support Worker	242	1.6%	-0.5%
Production Manager (Mining)	174	1.6%	-0.5%
Truck Driver (General)	169	-0.6%	-2.6%
Labourers nec	117	2.7%	0.5%
Loader Operator	94	1.0%	-0.8%

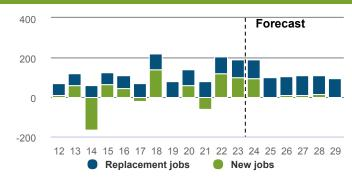
How many people are likely to be in new roles in the sector between now and 2029?

702 Total job openings Total New Zealand: 988,630

Total job openings (2024-2029) consists of:

- New jobs: 126
- Net Replacement job openings: 576

New job openings come from growth in total employment. Replacement job openings estimate individuals leaving an occupation (eg, retirement), net of individuals entering an occupation (eg, returning from parental leave).







Quarrying

NEW ZEALAND

How many people were self-employed in 2023?

123 Self-employed

Workers in the Quarrying are less likely to be selfemployed than workers in New Zealand as a whole.

5.5% self-employment rate Total New Zealand: 15.9%

How productive was the sector in 2023?

\$150m GDP

0% of New Zealand GDP

CHANGE P.A	2018-2023	2013-2023
Quarrying	-4.9%	-1.2%
Total New Zealand	2.7%	3.1%

\$68,778 GDP/FTE

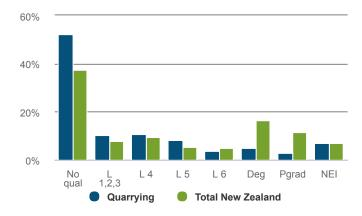
Total New Zealand: \$152,331

-7.2% P.A. change from 2018-2023. Total New Zealand: 0.2%.

What was the ethnicity of workers in 2018?



What were the workers highest (post school) quals in 2018?





20% 15% 10% 5% 0% 15-19 25-29 35-39 45-49 55-59 65+ Total New Zealand

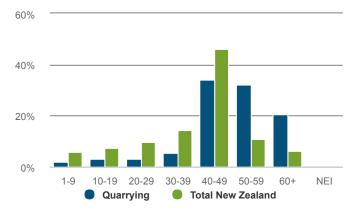
How many workers were female in 2023?

14.6% female

Total New Zealand: 47.8%







This report was defined by Te Pūkenga Work Based Learning Ltd T/A MITO. Data sourced from Infometrics and Statistics New Zealand.

What was the age profile of workers in 2018?