### **Infometrics**



. . . . . . **.** .

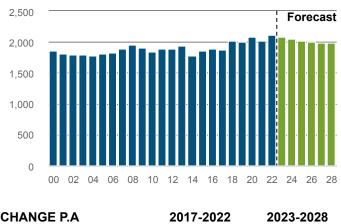
### Quarrying

### NEW ZEALAND

### How many people worked in the sector in 2022?

## 2,118 filled jobs

0.08% of 2,693,301 in New Zealand

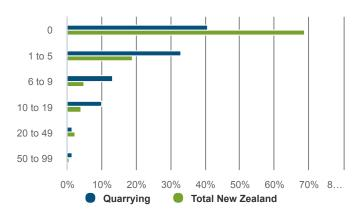


CHANGE P.A	2017-2022	2023-2028
Quarrying	2.5%	-0.9%
Total New Zealand	2.1%	1.0%

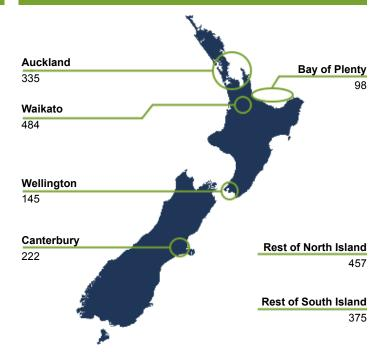
### How many businesses were in the sector in 2022?

# **375** business units

0.06% of 628,932 in New Zealand



### What regions do people work in?



### What were the top 5 occupations in 2022?

# 764 jobs: top 5 occupations

36.1% of total Quarrying in New Zealand

OCCUPATION	LEVEL 2022	CHANGE	
OCCUPATION		17-22	23-28 (F)
Mining Support Worker	230	1.8%	-1.7%
Truck Driver (General)	168	0.5%	-3.5%
Production Manager (Mining)	167	2.1%	-1.6%
Labourers nec	110	2.8%	-0.6%
Loader Operator	90	1.6%	-2.1%

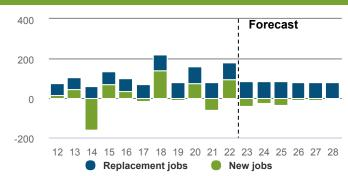
### How many people are likely to be in new roles in the sector between now and 2028?

### **362** Total job openings Total New Zealand: 898,134

### Total job openings (2023-2028) consists of:

- New jobs: -134
- Net Replacement job openings: 496

New job openings come from growth in total employment. Replacement job openings estimate individuals leaving an occupation (eg, retirement), net of individuals entering an occupation (eg, returning from parental leave).







# Quarrying

### **NEW ZEALAND**

### How many people were self-employed in 2022?

## 120 Self-employed

#### Workers in the Quarrying are less likely to be selfemployed than workers in New Zealand as a whole.

#### 5.7% self-employment rate Total New Zealand: 16.2%

### How productive was the sector in 2022?

### \$153m GDP

#### 0% of New Zealand GDP

CHANGE P.A	2017-2022	2012-2022
Quarrying	-2.5%	-1.9%
Total New Zealand	2.9%	3.0%

# \$74,430 GDP/FTE

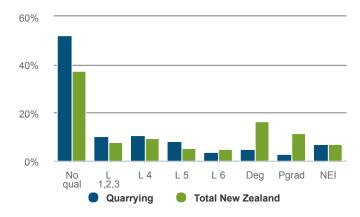
### Total New Zealand: \$148,629

**-5.1%** P.A. change from 2017-2022. Total New Zealand: 0.4%.

### What was the ethnicity of workers in 2018?



### What were the workers highest (post school) quals in 2018?





### What was the age profile of workers in 2018?



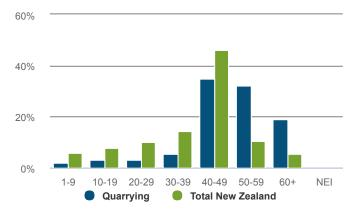
### How many workers were female in 2022?

# **14.3%** female

#### Total New Zealand: 47.4%







This report was defined by MITO. Data sourced from Infometrics and Statistics New Zealand. Downloaded: 21 February 2023.