### **Infometrics**



. . . . . . <u>.</u> .

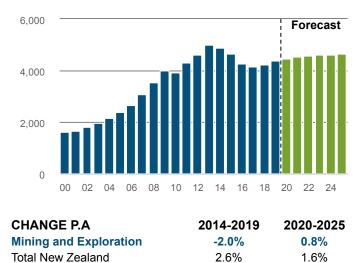
### **Mining and Exploration**

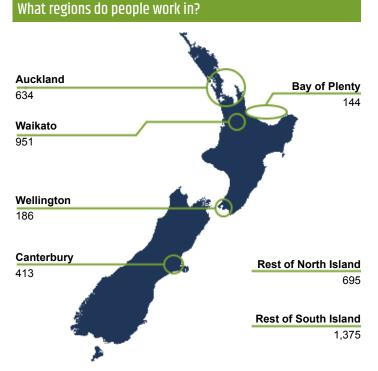
#### **NEW ZEALAND**

#### How many people worked in the sector in 2019?

# 4,398 filled jobs

0.2% of 2,543,195 in New Zealand

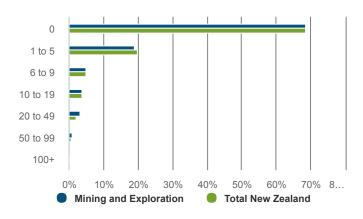




#### How many businesses were in the sector in 2019?

# 680 business units

0.1% of 582,459 in New Zealand



### What were the top 5 occupations in 2019?

# 2,480 jobs: top 5 occupations

56.4% of total Mining and Exploration in New Zealand

OCCUPATION	LEVEL 2019	CHANGE	
		14-19	20-25 (F)
Driller	1,576	5.0%	1.8%
Miner	370	-6.8%	-0.7%
Driller's Assistant	231	3.0%	1.9%
Mining Support Worker	184	-6.9%	-1.4%
Truck Driver (General)	120	-8.3%	-0.8%

#### How many people are likely to be in new roles in the sector between now and 2025?

### **1,123 Total job openings** Total New Zealand: 924,932

#### Total job openings (2020-2025) consists of:

- New jobs: 245
- Net Replacement job openings: 878

New job openings come from growth in total employment. Replacement job openings estimate individuals leaving an occupation (eg, retirement), net of individuals entering an occupation (eg, returning from parental leave).







### **Mining and Exploration**

#### **NEW ZEALAND**

#### How many people were self-employed in 2019?

# 529 Self-employed

Workers in the Mining and Exploration are less likely to be self-employed than workers in New Zealand as a whole.

#### 12.0% self-employment rate Total New Zealand: 16.2%

How productive was the sector in 2019?

## **\$2,619m** GDP

#### 0.9% of New Zealand GDP

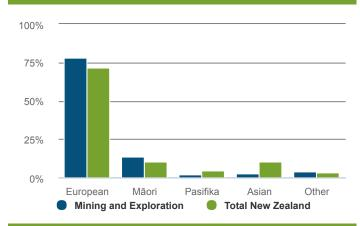
CHANGE P.A	2014-2019	2009-2019
Mining and Exploration	-4.3%	-3.5%
Total New Zealand	3.4%	2.5%

### \$606,000 GDP/FTE Total New Zealand: \$129.832

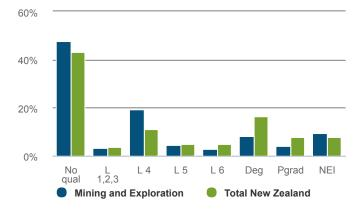
Total New Zealand: \$129,832

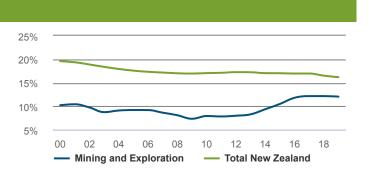
**-2.6%** P.A. change from 2014-2019. Total New Zealand: 0.4%.

#### What was the ethnicity of workers in 2013?



#### What were the workers highest quals in 2013?



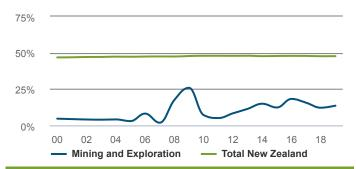


#### 15% 10% 5% 0% 15-19 25-29 35-39 45-49 5-59 65+ Total New Zealand

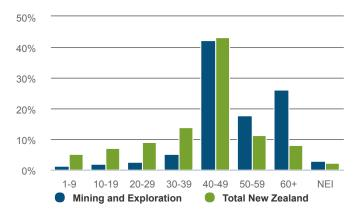
#### How many workers were female in 2019?

# **13.6%** female

#### Total New Zealand: 47.7%



How many hours were spent working in 2013?



This report was defined by MITO. Data sourced from Infometrics and Statistics New Zealand.

#### What was the age profile of workers in 2013?