

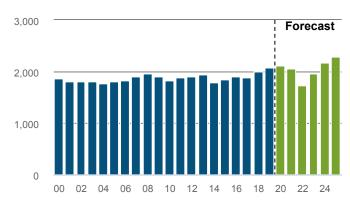
Quarrying

NEW ZEALAND

How many people worked in the sector in 2019?

2,078 filled jobs

0.08% of 2,543,195 in New Zealand



CHANGE P.A

Quarrying

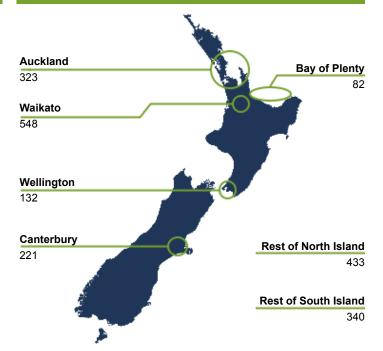
Total New Zealand

2014-2019 3.1%

2.6%

2020-2025 1.6% 0.8%

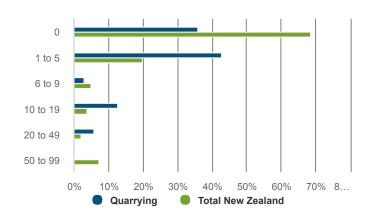
What regions do people work in?



How many businesses were in the sector in 2019?

366 business units

0.06% of 582,459 in New Zealand



What were the top 5 occupations in 2019?

769 jobs: top 5 occupations

37.0% of total Quarrying in New Zealand

I FVFI 2019	CHANGE	
LLVLL 2013	14-19	20-25 (F)
229	2.1%	1.0%
177	2.0%	-2.0%
166	2.8%	0.8%
106	3.1%	1.7%
91	2.5%	0%
	177 166 106	14-19 229 2.1% 177 2.0% 166 2.8% 106 3.1%

How many people are likely to be in new roles in the sector between now and 2025?

711 Total job openings

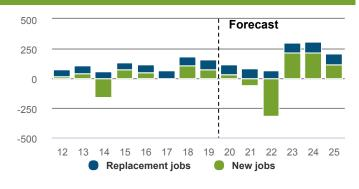
Total New Zealand: 793,473

Total job openings (2020-2025) consists of:

New jobs: 212

• Net Replacement job openings: 499

New job openings come from growth in total employment. Replacement job openings estimate individuals leaving an occupation (eg, retirement), net of individuals entering an occupation (eg, returning from parental leave).





Quarrying

NEW ZEALAND

How many people were self-employed in 2019?

91 Self-employed

Workers in the Quarrying are less likely to be selfemployed than workers in New Zealand as a whole.

4.4% self-employment rate Total New Zealand: 16.2%



How productive was the sector in 2019?

\$177m GDP

0.06% of New Zealand GDP

CHANGE P.A	2014-2019	2009-2019
Quarrying	3.5%	-2.2%
Total New Zealand	3.4%	2.5%

\$87,160 GDP/FTE

Total New Zealand: \$129,832 0% P.A. change from 2014-2019. Total New Zealand: 0.4%.

What was the age profile of workers in 2018?



What was the ethnicity of workers in 2018?



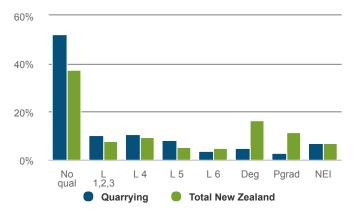
How many workers were female in 2019?

13.7% female

Total New Zealand: 47.7%



What were the workers highest quals in 2018?



How many hours were spent working in 2018?

