

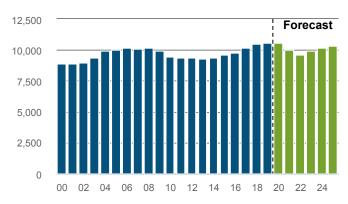
Collision Repair

NEW ZEALAND

How many people worked in the sector in 2019?

10,587 filled jobs

0.4% of 2,543,195 in New Zealand



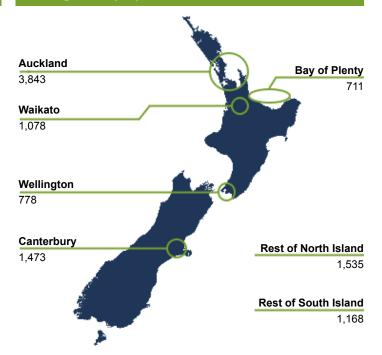
CHANGE P.A
Collision Repair
Total New Zealand

2014-2019

2.6%

2020-2025 -**0.4%** 0.8%

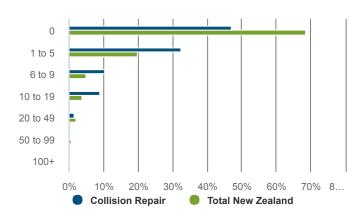
What regions do people work in?



How many businesses were in the sector in 2019?

2,488 business units

0.4% of 582,459 in New Zealand



What were the top 5 occupations in 2019?

6,222 jobs: top 5 occupations

58.8% of total Collision Repair in New Zealand

OCCUPATION	LEVEL 2019	CHANGE	
		14-19	20-25 (F)
Panelbeater	3,301	1.7%	-1.0%
Vehicle Painter	1,364	2.1%	-0.7%
Car Detailer	649	2.2%	-0.7%
Industrial Spraypainter	469	0.4%	-2.6%
Motor Mechanic (General)	440	3.6%	0.7%

How many people are likely to be in new roles in the sector between now and 2025?

3,197 Total job openings

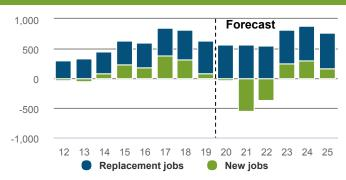
Total New Zealand: 793,473

Total job openings (2020-2025) consists of:

New jobs: -227

· Net Replacement job openings: 3,424

New job openings come from growth in total employment. Replacement job openings estimate individuals leaving an occupation (eg, retirement), net of individuals entering an occupation (eg, returning from parental leave).







Collision Repair

NEW ZEALAND

How many people were self-employed in 2019?

2,454 Self-employed

Workers in the Collision Repair are more likely to be self-employed than workers in New Zealand as a whole.

23.2% self-employment rate Total New Zealand: 16.2%



How productive was the sector in 2019?

\$608m GDP

0.2% of New Zealand GDP

CHANGE P.A	2014-2019	2009-2019
Collision Repair	3.1%	0.7%
Total New Zealand	3.4%	2.5%

\$60,307 GDP/FTE

Total New Zealand: \$129,832 0.3% P.A. change from 2014-2019.

Total New Zealand: 0.4%.

What was the age profile of workers in 2018?



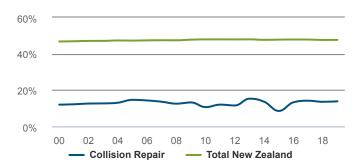
What was the ethnicity of workers in 2018?



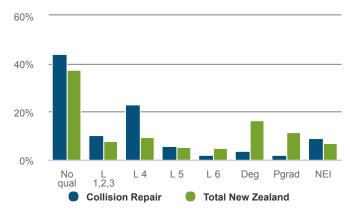
How many workers were female in 2019?

13.8% female

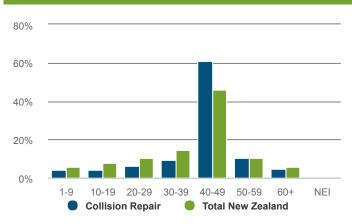
Total New Zealand: 47.7%



What were the workers highest quals in 2018?



How many hours were spent working in 2018?



This report was defined by MITO. Data sourced from Infometrics and Statistics New Zealand. Downloaded: 5 August 2020.