

Automotive

NEW ZEALAND

How many people worked in the sector in 2018?

60,884 filled jobs

2.4% of 2,494,515 in New Zealand

 CHANGE P.A
 2013-2018
 2018-2024

 Automotive
 2.9%
 1.1%

 Total New Zealand
 2.5%
 1.8%



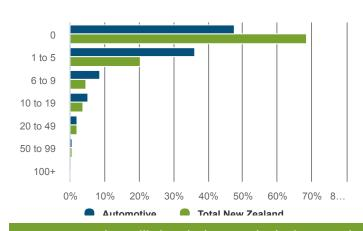
Where did people work in 2018?



How many businesses were in the sector in 2018?

13,233 business units

2.3% of 569,907 in New Zealand



What were the top 5 occupations in 2018?

27,489: top 5 occupations

45% of total Automotive in New Zealand

OCCUPATION	LEVEL 2018	CHANGE	
OCCUPATION	LLVLL 2010	13-18	18-24 (F)
Motor Mechanic (General)	17,442	2.5%	-1.4%
Sales Assistant (General)	3,234	3.2%	-0.5%
Diesel Motor Mechanic	3,131	3.6%	-2.9%
Chief Executive or Managing Director	1,864	2.0%	-0.2%
Automotive Electrician	1,818	3.4%	-1.9%

How many people are likely to be in new roles in the sector between now and 2024?

26,488 Total job openings

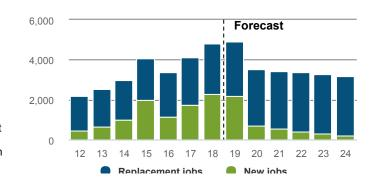
Total New Zealand: 1,138,017

Total job openings (2018-2024) consists of:

New jobs: 6,573

· Net Replacement job openings: 19,915

New job openings come from growth in total employment. Replacement job openings estimate individuals leaving an occupation (eg, retirement), net of individuals entering an occupation (eg, returning from parental leave).







Automotive

NEW ZEALAND

How many people were self-employed in 2018?

11,080 Self-employed

Workers in the Automotive are more likely to be selfemployed than workers in New Zealand as a whole.

18% self-employment rate Total New Zealand: 17%



What was the age profile of workers in 2013?

How productive was the sector in 2018?

\$4,201m GDP

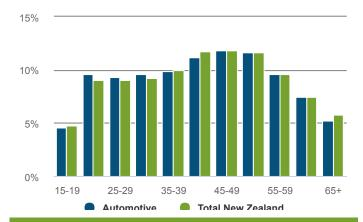
1.7% of New Zealand GDP

CHANGE P.A	2013-2018	2008-2018
Automotive	4.4%	2.0%
Total New Zealand	3.3%	2.1%

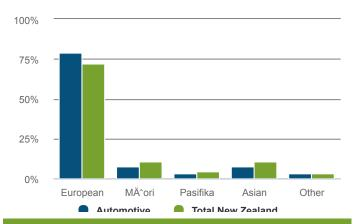
\$72,632 GDP/FTE Total New Zealand: \$107,400

1.1% P.A. change from 2013-2018.

Total New Zealand: 0.4%.



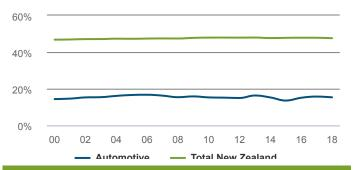
What was the ethnicity of workers in 2013?



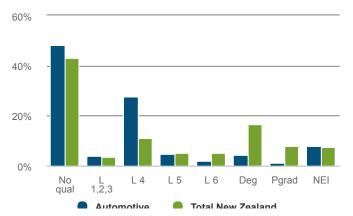
How many workers were female in 2018?

15% female

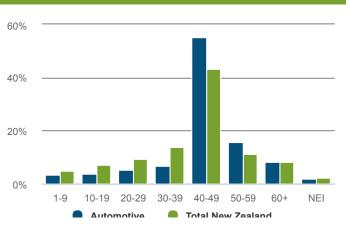
Total New Zealand: 48%



What were the workers highest quals in 2013?



How many hours were spent working in 2013?



Data source: Infometrics and Statistics New Zealand - This report relates specifically to the sector as defined by the client